

Utility, Safety and Effectiveness of a Novel Enteral Feeding System: A Prospective Cohort Study

Osman Mohamed Elfadil, MBBS1; Edel Keaveney, BSc, PhD2; Adele K. Pattinson, RDN1; Danelle A. Johnson, MS, RDN1; Rachael Connolly, BSc², Suhena Patel, MBBS¹; Yash Patel, MBBS¹; Ryan T. Hurt, MD, PhD^{1,3,4}; Manpreet S. Mundi, MD¹

1 - Division of Endocrinology, Diabetes, Metabolism and Nutrition, Mayo Clinic, Rochester, Minnesota, USA; 2 - Rockfield Medical Devices, Galway, Ireland;

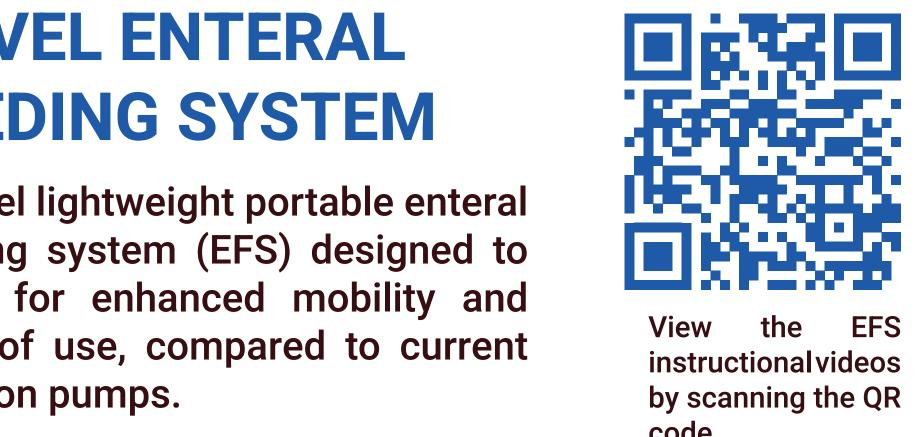
3 -Division of Internal Medicine, Mayo Clinic, Rochester, Minnesota, USA; 4 - Division of Gastroenterology and Hepatology, Mayo Clinic, Rochester, Minnesota, USA.

BACKGROUND


Patients on home enteral nutrition (HEN), many of whom are mobile¹, can experience significant hardships and reduced quality of life (QoL) due to limitations of mobility, on top of burdens due to underlying disease processes.² Improving mobility while feeding could reduce burdens associated with HEN and potentially improve QoL.

NOVEL ENTERAL FEEDING SYSTEM

A novel lightweight portable enteral feeding system (EFS) designed to allow for enhanced mobility and ease of use, compared to current infusion pumps.



- 1. Feeding pouch; the reservoir for feed
- 2. Feeding pouch; filled with 500ml (16.9oz) of feed
- 3. Filling-set tubing: used to fill pouch
- 4. Giving-set ('feeding-set') tubing: delivers feed to feeding tube



The System is intended for patients aged 2 years and older. It works mechanically without need for gravity or electricity. It is wearable, for single-patient use over a 24-hour period in home or clinical settings, and is disposable.

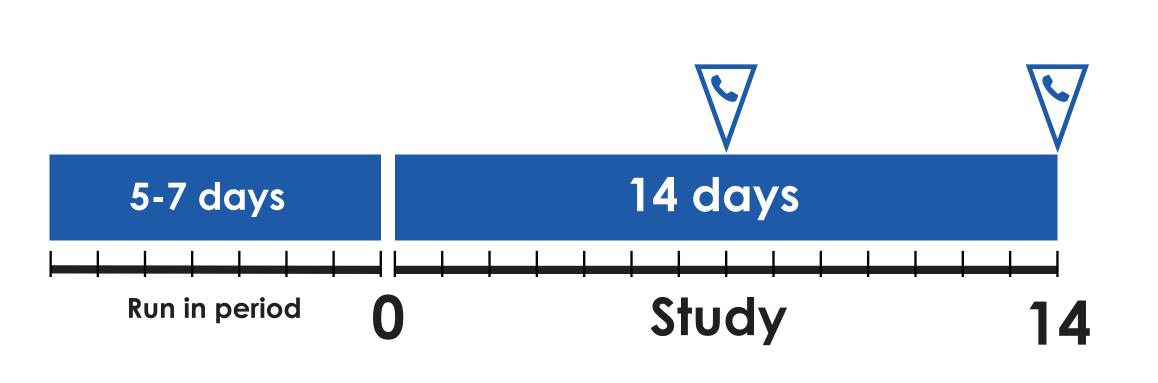
OBJECTIVE

This prospective cohort study aims to evaluate participants' perspectives on their mobility, ease of performing physical activities while feeding, and QoL following the use of a novel enteral feeding system

METHODS

A prospective single-center study was conducted to evaluate a novel EFS, which is an FDA-cleared elastomeric system (Mobility+™) that consists of a lightweight feeding pouch (reservoir for 500mL feed), a filling set (used in conjunction with a syringe to fill EFS) and a feeding set to deliver EN formula to an extension set/feeding tube with an ISO 80369-3 compatible

Adult HEN-dependent patients were recruited by invitation to use the study EFS for a minimum of 2 feeds a day for 14 days, preceded by a familiarization period of



Participant perspectives on how they rated performing typical daily activities while feeding (e.g., moving, traveling, socializing) and feeding system parameters (ease of use, portability, noise, discretion, performance) were evaluated using HEN-expert validated questionnaires. A score was given for each rating from 1 to 5, with 5 being the most positive response. An overall score was calculated and averaged for the cohort.

Participants were followed up during the familiarization period. On days 7 and 14, additional telephone interviews were conducted regarding compliance, enteral feed intake, participant perspectives on study EFS vs. current system, and other measures. We excluded those with reduced functional capacity due to their underlying disease(s).

RESULTS

Seventeen participants completed the study (mean age 63.8 ± 12 years; 70.6% male). Participants were Adult HENdependent patients. Participants used various feeding systems, including gravity, bolus method, and pump, with the majority (82.4%) having a G-tube placed (Table 1).

Table 1. Baseline Demographics and Clinical Characteristics (n=17)				
Variable		n (%)		
Gender				
Male		12 (70.5)		
Female		5 (29.5)		
Diagnosis				
Malignancy related		13 (76.5)		
Dysmotility		2 (11.7)		
Bariatric surgery-related		1 (5.9)		
Functional Disorder		1 (5.9)		
Type of EN tube				
G tube		14 (82.4)		
J Tube		3 (17.6)		
The feeding system used before the study				
Gravity (+/- Syringe/bolus)		10 (58.8)		
Pump		4 (23.6)		
Syringe/bolus		3 (17.6)		
Working or studying		8 (47.1)		
Variable	Units	Mean ± SD		
BMI at enrolment	kg/m ²	23.3 ± 3.4		
Age at enrolment	years	63.8 ± 12		
HEN Regimen before the study				
EN formula volume consumed	mL/d	1174 ± 353		
EN daily calories	kcal/d	1907 ± 553		
Number of feeds a day		2.9 ± 1.1		

Table 2. Compliance (n=17)			
Variable	Units	Mean ± SD	
HEN Regimen while on the study			
EN formula volume consumed using EFS	mL/d	1050 ± 363	
EN formula volume consumed using other system(s)	mL/d	256 ± 294	
EN daily calories using study EFS	kcal/d	1657 ± 555	
Average EN volume per feed using study EFS	kcal/d	466 ± 107	
Number of feeds a day		2.4 ± 0.8	

Sixteen (94.1%) patients achieved use of study EFS for at least two feeds a day (and majority of daily EN calories) for all study days. There were no adverse events.





Travelling by public transport

Short walk or long walks

Travelling by car

Moving between rooms and on stairs

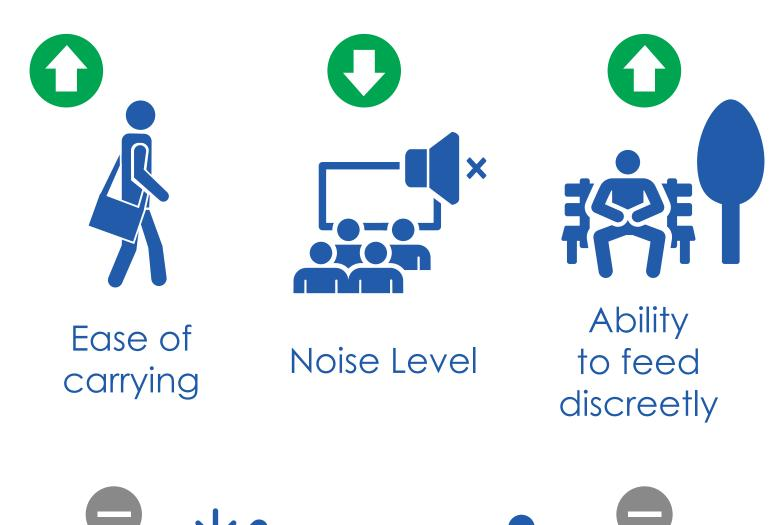
Moving between Sleeping

Sleeping

An improvement in ratings was noted for the ease of performing common daily activities, including moving between rooms or

on stairs, taking short and long walks, traveling by car or public

transport, engaging in moderate- to high-intensity activities, sleeping, and socializing with family and friends, between the time point before enrolment and end of study (day 14) (p-value< 0.0001).







Ratings of feeding system parameters were significantly different between systems used before the study and the study EFS (p< 0.0001), with the largest increases in positive ratings noted in relation to ease of carrying, noise level, and ability to feed discreetly.

Ratings for overall satisfaction with the performance of study EFS did not differ from the ratings for the systems used before the study, with participants reporting that the main influencing factors were the length of time and the effort needed to fill study EFS. No difference was noted in the QoL rating.



CONCLUSIONS

The studied EFS is safe and effective as an enteral feeding modality that provides an alternative option for HEN recipients. Participants reported a significant positive impact of study EFS on their activities of daily

Although the overall QoL rating remained the same, improvements of mobility, discretion, and ease of carrying— aspects of QoL—were associated with the use of study EFS.

REFERENCES

- Stratton R, Evill R, Smith T, Report BANS. Home Enteral Tube Feeding (HETF) in adults (2010-2015); 2018. Available from: https://www.bapen. org.uk/ pdfs/reports/bans/bans-report-2018.pdf. Accessed Aug 14th, 2024.
- Elfadil OM, Patel A, Abdelmagid M, et al. 1117929 Mental Health Among Enteral Feeding Patients and Caregivers: Is Home Enteral Nutrition Overwhelming? Nutrition and Metabolism Research Oral Paper Session Abstracts. ASPEN Nutrition Science & Practice Conference: March 26-29, 2022 (Seattle, WA). JPEN J Parenter Enteral Nutr. 2022 Mar;46 (S1) https:// aspenjournals.onlinelibrary.wiley.com/doi/full/10.1002/jpen.2344

Funding from Rockfield Medical Devices, via a grant from the Disruptive Technologies Innovation Fund, managed by the Government of Ireland Department of Enterprise, Trade and Employment and administered by Enterprise Ireland.

LA057 2025-FEB-26